






Rainbow Pool Products

PO Box 2388, Mansfield Qld 4122
Telephone STD 61-7-3849 5385
Facsimile STD 61-7-3849 5384

Email: info@rainbowpoolproducts.com.au Web: www.rainbowpoolproducts.com.au



Quick Start Guide



TORNAX Robotic Pool Cleaners

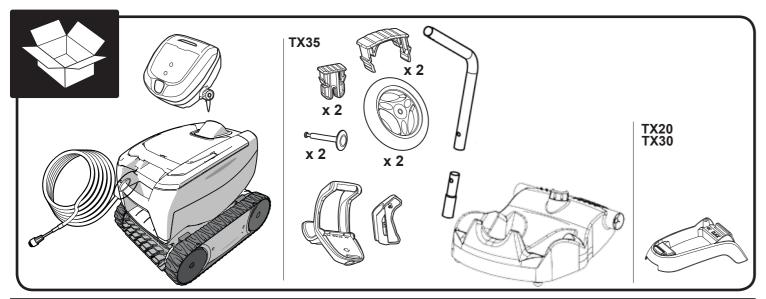
EP34--EP35--

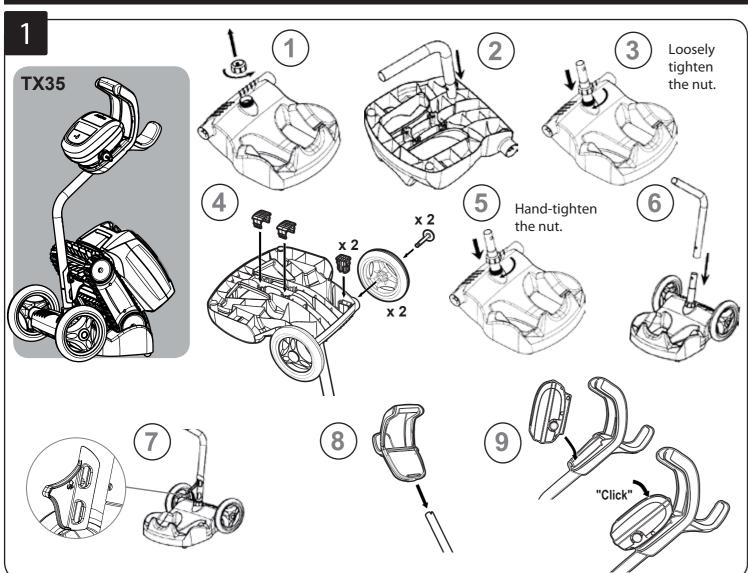


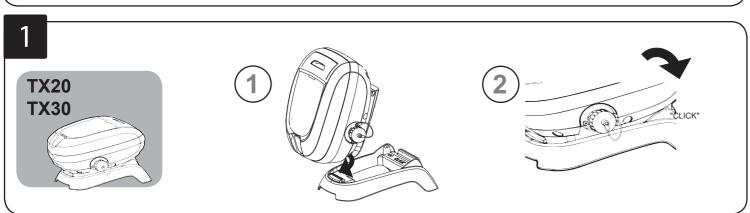
WARNING - For anything other than the routine cleaning and maintenance described in this guide, this product must be serviced by a qualified professional with sufficient experience in pool equipment installation and maintenance so that all of the instructions in the product's complete installation and operations manual can be followed exactly. All safety instructions in the complete manual must be followed explicitly in order to prevent injury hazards. Improper installation and/or operation will void the warranty.

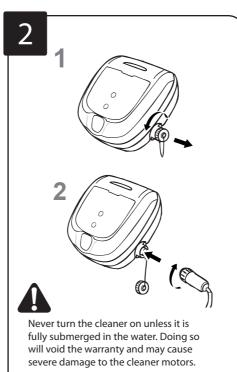


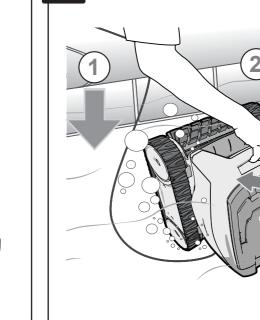
For complete installation instructions, please download the manual from the website, call the customer service number or submit a written request.











3

Submerge in the pool Wait for bubbles to stop

completely, then let the cleaner sink to the bottom of the pool.



Spread cord out over the pool to avoid tangling.

